## **AC/DC Enclosed Power Supply**

## TXL 750 Series, 750 Watt

- Compact metal case with screw terminal block
- Universal input 85 264 Vac
- EMI/EMC compliance with EN 61000-6-3 and EN 61000-6-1
- Compliance to EN 61000-3-2
- Active power factor correction
- Short circuit and overvoltage protection
- International safety approvals
- 3 year product warranty





The TRACO POWER TXL series is a family of encased power supplies designed for a wide range of cost critical applications. With a low profile metal case and screw terminal block connection, they are easy to install in any equipment. These power supplies have universal input and comply with European EMC standards and the Low Voltage Directive (LVD).

Models					
Order Code	Power max.	Output voltage nom.	Output current max.	Efficiency typ.	
TXL 750-24S	751 W	24 VDC	31.3 A	88 %	
TXL 750-48S	758 W	48 VDC	15.8 A	90 %	

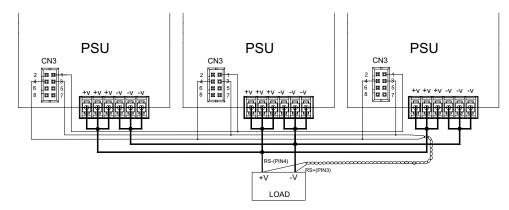
Input Specification	s		
Input voltage range	– nominal – AC range (universal input) – DC range		100 – 240 VAC 90 – 264 VAC 127 – 375 VDC (Designed for, no certification)
Input frequency			47 – 63 Hz
Input current at full load	– at 100 VAC		9.8 A max.
Input inrush current	– at 115 VAC / 230 VAC		50 A max. / 90 A max.
Power Factor Correction (PFC)			PF > 0.95
Recommended circuit brea	aker (characteristic C or slow bow fuse)		16 A
<b>Output Specification</b>	ons		
Output voltage adjustment	range		±10 %
Regulation	– Input variation – Load variation (20 - 100%)		0.5 % max. 0.5 % max.
Minimum load			not required
Temperature coefficient			0.02 %/K
Start-up time			2.0 s max.
Rise time			40 ms max.
Hold-up time	– at 230 VAC		16 ms min.
Ripple and noise (20Mhz B	andwidth) – measured with external capacitors:	24 Vout model: 48 Vout model:	
Overload protection by cur			105 - 135% of lout max.
Short circuit protection			hiccup mode (automatic recovery)
•	tch off, recovery after restart)		115 – 140 % of nominal Vout
Capacitive load	iter on, recovery after restart,		www.tracopower.com/products/txl-capload.pdf
General Specificati	long		www.hacopowencom/products/txr/capioda.pdr
Temperature ranges	– Operating – Storage		-20°C to +70°C (with derating) -40°C to +85°C
Output power derating	– Temperature – Low input voltage		2.5 %/K above +50°C 1.0 %/V below 100 VAC
Cooling			forced airflow cooling with DC fan
Over Temperature Protecti	on		over 90°C thermal shutdown, auto. recovery
Humidity (non condensing)			20 – 90 % rel. H max.
Altitude during operation			4000 m
Isolation voltage (60 sec.)	– Input / Output – Input / PE – Output / PE		3000 VAC 1500 VAC 500 VAC
Isolation resistance (at 500 VDC)			100 MOhm min.
Leakage current (at 264 VAC/60Hz)			1.5 mA max.
Remote Sense			open or connected to the load (RS+, RS-)
Remote on/off	– Power On: – Power Off: – Off idle current		0 – 0.7 VDC 3 – 10 VDC 3 – 10 mA
Auxiliary power			12 V / 0.1 A (only for remote control on/off)
Power good Signal	– DC-OK / DC-OFF: – Signal High (Power OK)		High level TTL signal release (3 mA max.) 3.3 – 5.6 VDC / 0 – 1 VDC Power supply is above 20% of rated Vout

All specifications valid at nominal input voltage, full load and +25°C after warm-up time unless otherwise stated.

Switching frequency Reliability (calculated MTBF)		65 kHz typ. (pulse width modulation) > 110'000 h	
Electromagnets compatibility (EMC), immunity – Electrostatic discharge ESD – RF field immunity – Electrical fast transients/burst immunity – Surge – Conducted RF – Magnetic field – Voltage dip		according EN 55024 & EN 55035 IEC / EN 61000-4-2, 4kV/8kV, perf. criteria A IEC / EN 61000-4-3, 20V/m, perf. criteria A IEC / EN 61000-4-4, ±2kV, perf. criteria A IEC / EN 61000-4-5, 1kV/2kV, perf. criteria A IEC / EN 61000-4-6, 3 Vrms perf. criteria A IEC / EN 61000-4-8, 3 A/m perf. criteria A IEC / EN 61000-4-11	
Safety standards		UL 62368-1, IEC/EN 62368-1 UL 60950-1, IEC/EN 60950-1	
Safety approvals	– UL/cUL – CB report	www.ul.com → certifications → File: e188913 www.tracopower.com/overview/txl	
Environmental complia	nce – Reach – RoHS	www.tracopower.com/products/reach-declaration.pdf RoHS directive 2011/65/EU	
Casing material		aluminium (chassis and cover)	
Weight		2.5 kg	

## Application Note (Parallel operation, Remote Control)

#### Parallel operation:

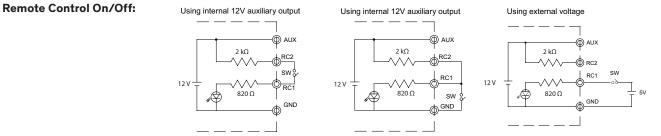


#### CN3 pin consideration:

Pin 1: Current sharing to interconnect up to 3 units at parallel operation

Max power = units x 0.9, max deviation of voltage adjustment among units =100mV

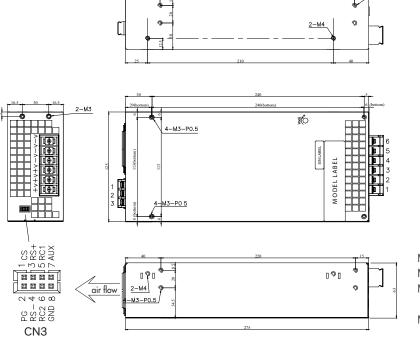
- Pin 2: Power Good Signal. TTL (3mA max.): 0–1 VDC = DC-Off, 3.3–5.6 VDC = DC-OK
- Pin 3/4: Remote sense to be connected at load side under regard of polarity
- Pin 5/6: Remote control input RC1 & RC2
- Pin 7/8: Auxillary output 12 VDC / 0.1 A for remote control function (see below)



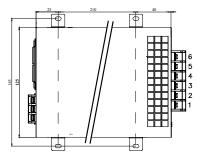
All specifications valid at nominal input voltage, full load and +25°C after warm-up time unless otherwise stated.

#### http://www.tracopower.com

### **Outline Dimensions**



# Screw TerminalPinConnection1AC L2AC N3PE



Max. terminal screw locked torque: 0.7 Nm Max. mounting screw locked torque M3: 0.8 Nm Max. mounting screw locked torque M4: 1.6 Nm

Max. mounting screw penetration depth: 3.0 (0.118)

Dimensions in [mm], () = Inch Tolerances  $\pm 0.5 (\pm 0.02)$ 

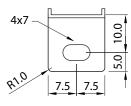
#### Mating connector:

- Housing: HRS DF11-08DS-2C
- Crimp: HRS DF11-EP22SCB

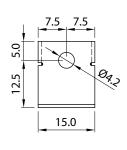
#### Included in shipment:

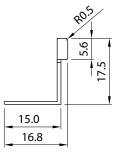
- 4× TXL-CMB chassis mount brackets included in shipment
- Connection cable with 500mm leads

Chassis Mount Brackets		
Order Code	TXL-CMB	
Package	contains 4 pcs brackets and screws	
Material	S.P.C.C.	
Thickness	8 mm	
Treatment	Nickel plated	
Dimensions	Unit in [mm]	



4-M3-P0.5





**TRACO POWER**