TRACO[®] POWER

Battery Controller Modules

TSP-BCM Series, 72–600 Watt

Features

- Battery protection for over voltage, deep discharge, short circuit and reverse connection
- Alarm outputs for input, output and battery condition
- Remote On/Off for battery and power supply
- Controlled end of charge voltage by temperature sensor
- International safety approval package
- 3-year product warranty





CE

EMC LVD Β

IEC 60950-1

This module provides a professional battery management system to charge and monitor an external lead-acid battery. Together with a power supply of the TSP series, a perfect DC-UPS system can be configured. The connected battery will be charged and held in charged mode by the power supply. In the event of a mains power failure the battery will supply the output power until the battery is discharged. As a consequence, the output voltage of the system is equivalent to the battery voltage. To avoid overcharging the battery, an external temperature sensor adjusts the battery voltage automatically to the required end of charge voltage. This can extend the battery life.

The battery is protected against deep discharge. Mains power and battery status are monitored regularly and failures indicated by corresponding LED's and alarm outputs. The module also provides an external On/Off input to switch-off both, power supply and battery.

Models					
Order Code	Input	Max Power per Input	Output Voltage	Output Current max.*	Output Power max.
TSP-BCM12	12 VDC	144 W	12 VDC	12.0 A	144 W
TSP-BCM24	24 VDC	360 W	24 VDC	15.0 A	360 W
TSP-BCM48	48 VDC	360 W	48 VDC	7.5 A	360 W
TSP-BCM24A	24 VDC	600 W	24 VDC	25.0 A	600 W
TSP-BCM48A	48 VDC	600 W	48 VDC	12.5 A	600 W

* Maximum current at nominal Vout

Battery Controler Module	Possible TSP input source	Battery Controler Module	Possible TSP input source
TSP-BCM12	TSP 70-112 TSP 140-112	TSP-BCM24A	TSP 600-124
TSP-BCM24	TSP 90-124 TSP 180-124(-WR) TSP 360-124(-WR)	TSP-BCM48A	TSP 600-148
TSP-BCM48	TSP 90-148 TSP 180-148 TSP 360-148		



Battery Controller Module TSP-BCM Series 72-600 Watt

Input Specification	ons		
Input current limitation (factory setting)		– TSP–BCM12 – TSP–BCM24 – TSP–BCM48 – TSP–BCM24 – TSP–BCM24	12.8 A 6.4 A A 10.7 A
Output Specificat	tions		
Ouput Voltage range (adjustable with potention	meter) -	- TSP-BCM12 - TSP-BCM24 & TSP-BCM24 - TSP-BCM48 & TSP-BCM48	
Ripple and noise (20 MH	Hz bandwidth)		200 mVp-p max.
Capacitive load			unlimited
General Specifica	ations		
Operating temperature		- TSP-BCM24 & TSP-BCM24 - other models	 −25°C to +70°C max. A derating above +40°C : 1.5 %/K derating above +40°C : 1.67 %/K
Storage temperature			–25°C to +85°C max.
Temperature coefficient	t		0.02 %/K
Humidity (non condensir	6,		95 % rel. H max.
Reliability, calculated M	TBF at +25°C acc.	to IEC 61709	> 1.5 Mio. h
Battery protection			against over voltage, deep discharge, overcharge, short circuit and reverse connection (built-in fuse)
Status signals			DC OK input, DC OK output, BAT OK all relay contact closed at status OK
Rating per relay contact	t		30 VDC / 0.6A or 60 VDC / 0.3A
Polution degree			2
Remote On/Off			by ext. contact: contact open = On, contact closed = Off
Remote link cable (0.5 r	m)		2 cables included (order code TSP-JC) www.tracopower.com/products/tsp-jc.pdf
Degree of protection			IP 20 (IEC/EN 60529)
Safety standard			IEC/EN 60950-1, UL 60950-, UL508 IEC/EN 61010-1, IEC/EN 61010-2-201
Safety approvals	– CSA – CB test certif – Certfication c		UL 60950, UL 508 IEC 60950-1 (SIQ for EN) IEC/EN 61010-1, IEC 61010-2-201 www.tracopower.com/overview/tsp
Electromagnetic compa			in correspondence to connected units (no internal switching device)
Environment	– Vibration acc – Shock acc. IE	IEC 60068-2-6; C 60068-2-27	3 axis, sine sweep, 10 – 55 Hz, 1 g, 1 oct/min 3 axis, 15 g half sine, 11 ms
Enclosure material			aluminium (chassis) / stainless steel (cover)
Mounting	– DIN-rail mour – Wall mounting		for DIN-rails as per EN 50022-35×15/7.5 (snap-on with self-locking spring) with wall mounting bracket - see page 4
Connection			detachable screw terminals (plugs included) Max. terminal screw locked torque: 0.8 Nm (input terminal), 0.2 Nm (output terminal)
Installation instructions	i		www.tracopower.com/overview/tsp

All specifications valid at nominal input voltage, full load and +25°C after warm-up time unless otherwise stated.

TRACO[®] POWER

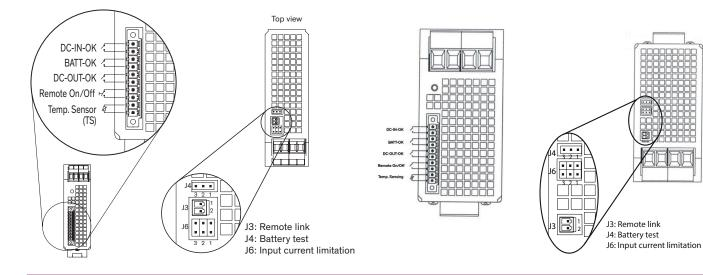
Battery Controller Module TSP-BCM Series 72-600 Watt

72-600 Watt

Connector Position

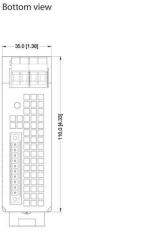
TSP-BCM12 **TSP-BCM24 TSP-BCM48**

TSP-BCM24A TSP-BCM48A



Outline Dimensions

TSP-BCM12 TSP-BCM24 TSP-BCM48



Top view

25.0 [0.98] -


- 5.0 [0.20]

5.0 [0.20]


.

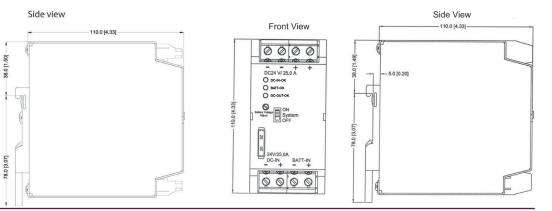
TSP-BCM24A

TSP-BCM48A



Bottom View





www.tracopower.com

Front view

0000

DC24 V/ 15,0 A

O DC-IN-OK BATT-OK DC-OUT-OH

NO S tery Vo F15A

DC-IN BATT-IN

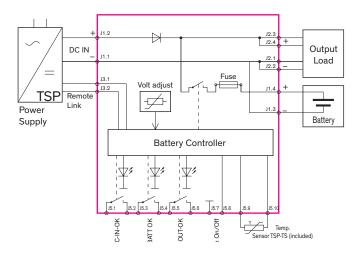
110.0 [4.33]



Battery Controller Module TSP-BCM Series 72-600 Watt

Function

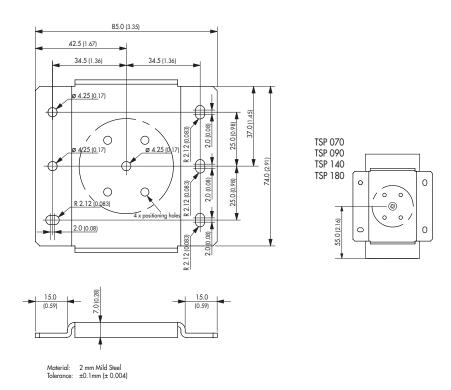
Function Diagram:



TSP-WMK Wall Mounting Bracket

Ordercode of Kit	For Models	Content of Kit	
TSP-WMK03	TSP-BCMxx & TSP–BCMxxA	1 bracket	

TSP-WMK03



All specifications valid at nominal input voltage, full load and +25°C after warm-up time unless otherwise stated.



TSP-BAT Battery Pack

The TSP battery packs are designed to build, in connection with the TSP-BCM battery controller module, a complete DC-UPS system. The entire range utilizes 12 V maintenance free VRLA (valve regulated lead acid) batteries made by PANASONIC. These are not spillable lead gel type batteries. Two 12 V batteries are connected in series and assembled into a stainless steel enclosure, with integrated connector and connection cable.



Models				
Order code	Nominal Voltage	Charge current	Nominal Capacity	
(includes mating connectors)		max.	(at 25°C, 77°F)	
TSP-BAT12-072 *	12	1.08 A	7.2 Ah	
TSP-BAT24-012 *		0.30 A	1.2 Ah	
TSP-BAT24-034 *	24 VDC	0.51 A	3.4 Ah	
TSP-BAT24-072 *	24 000	1.08 A	7.2 Ah	
TSP-BAT24-120 *		1.80 A	12.0 Ah	
TSP-BAT24-072KIT	Installation rack without batteries			
TSP-BAT24-120KIT				

Note * End of life

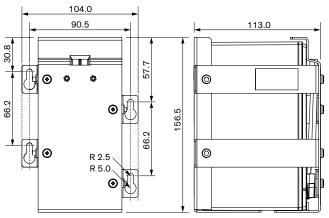
Specifications		
Temperature ranges (max)	– during discharge – when charging / charged – storage	−15°C to +50°C max. 0°C to +40°C max. −15°C to +40°C max.
Battery lifetime		3 – 5 years see general battery information for details & warranty limitations www.tracopower.com/products/tsp-panas_gen.pdf
Remote link cable (0.5 m)		1 cable included (order code TSP-JC) www.tracopower.com/products/tsp-jc-cable.pdf
Weight	TSP–BAT24–034 TSP–BAT24–072 TSP–BAT24–120	2 5.8 kg (12.9lb)
Battery datasheets	TSP–BAT24–012 TSP–BAT24–034 TSP–BAT24–072	www.tracopower.com/products/tsp-panas_072.pdf www.tracopower.com/products/tsp-powers_012.pdf www.tracopower.com/products/tsp-panas_034.pdf www.tracopower.com/products/tsp-panas_072.pdf www.tracopower.com/products/tsp-panas_120.pdf

All specifications valid at nominal input voltage, full load and +25°C after warm-up time unless otherwise stated.



TSP-BAT Battery Pack

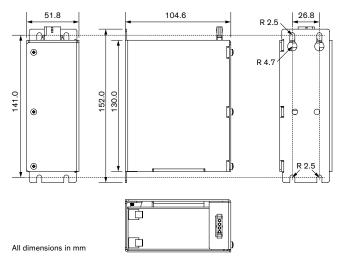
TSP-BAT12-072



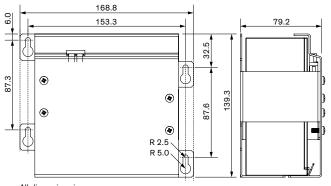
All dimensions in mm

TSP-BAT24-012

TSP-BAT24-072

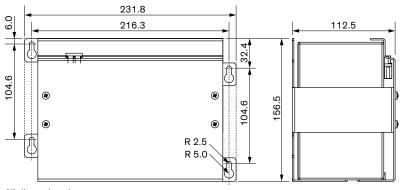


TSP-BAT24-034



All dimensions in mm

TSP-BAT24-120



All dimensions in mm

Specifications can be changed without notice! Make sure you are using the latest documentation, downloadable at www.tracopower.com



